


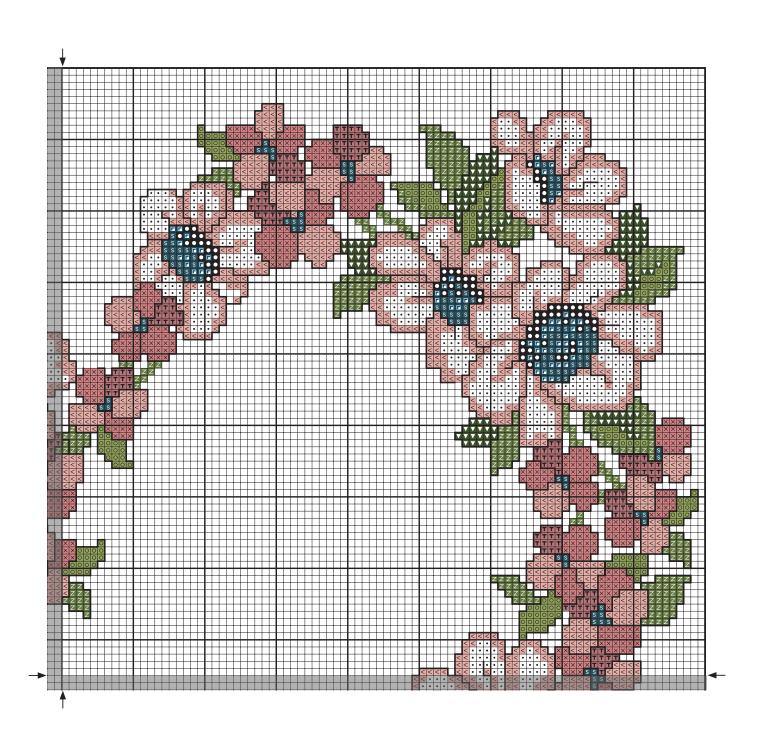


Coloured Cross Stitch Chart with Backstitch

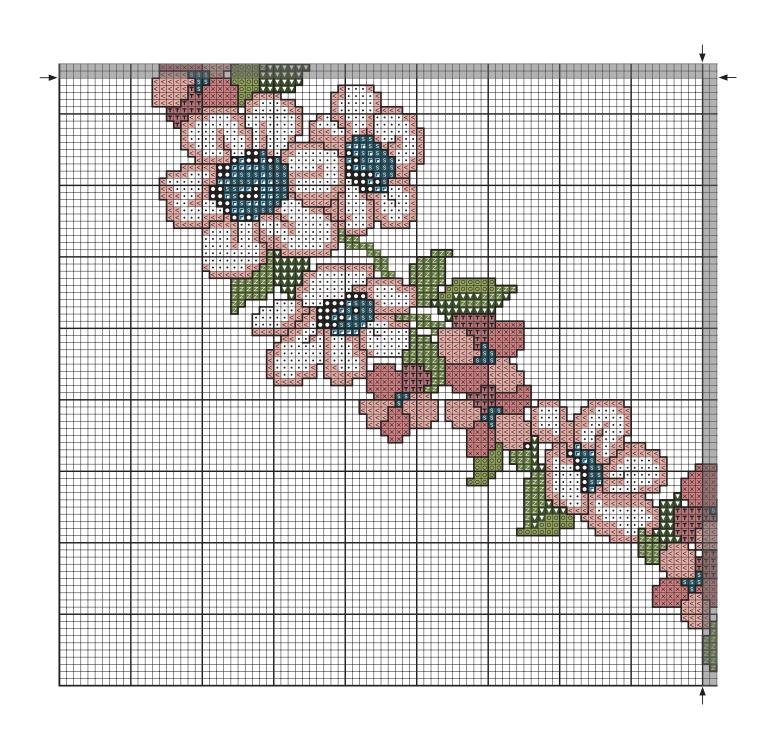


Floral Heart / Coeur floral Coloured Cross Stitch Chart with Backstitch



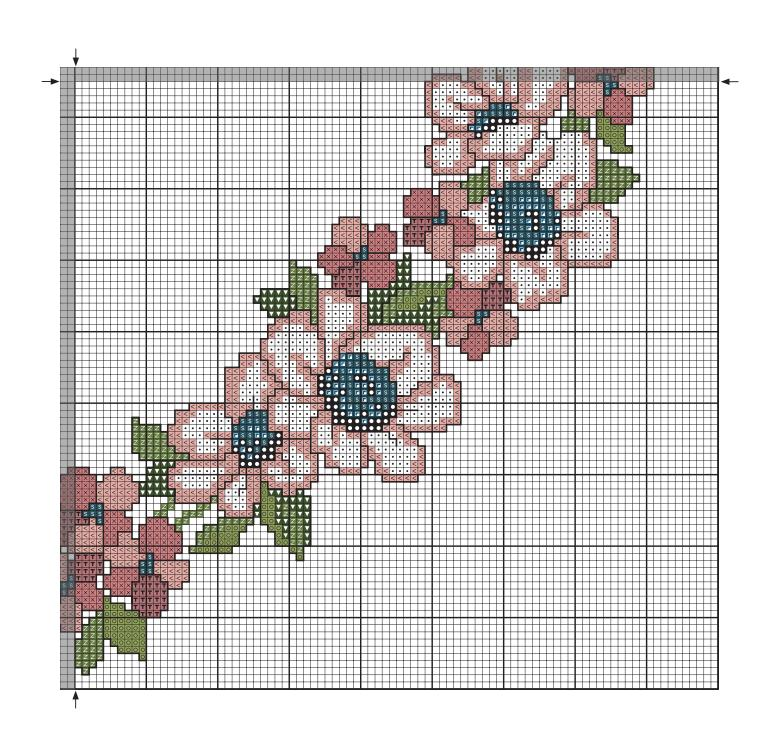




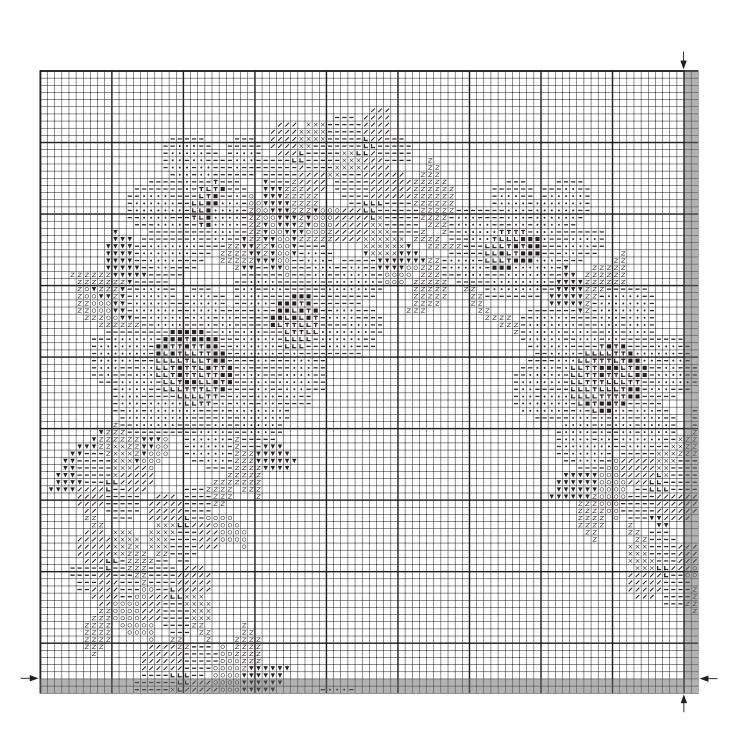














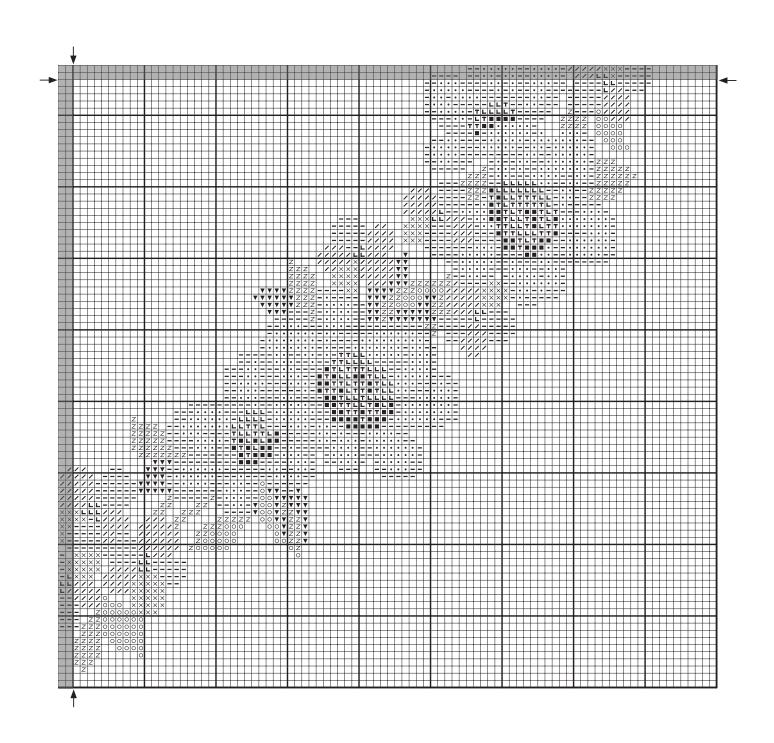












Getting Started



Tool Kit

DMC Mouliné Special embroidery thread 117MC Cross stitch fabric / aida Cross stitch needle Embroidery hoop (optional) Scissors

Design size 31 x 33 cm /12,2 x 13 "

The size of your design depends on the cross stitch fabric you choose. The higher the fabric's "count" (ie number of cross stitches per inch), the smaller the stitches and therefore your design. We recommend beginners start with 14 count aida (the most common cross stitch fabric), which is what we have based our design size on.

Stitches and Colours You'll Use





Mouliné Special Embroidery Thread

Symbol	Colour	N° skeins*	Symbol	Colour	Nº skeins*
< < < < < <	225	x 2	Z Z Z Z Z Z Z Z Z Z Z Z Z Z Z Z Z Z Z	3347	x 1
$\begin{array}{ccc} \times \times & \times \times \\ \times \times & \times \times \end{array}$	224	x 1	** **	3345	x 1
T T T T T T T T T T T T T T T T T T T	152	x 1	:: ::	310	x 3
	B5200	x 2	S S S S S S S S	930	x 1
00 00	3348	x 1		336	x 1



Mouliné Special Embroidery Thread

Nº skeins* **Symbol** Colour

> 310 included in cross stitch

^{*} Based on stitching with the number of strands shown above, onto 14 count aida.